

hobbyists 15 years of age of item to children under 15 This item is intended for use with the Zoukei-mura 1/32 "P-


51D Mustang. The polyethylene bags that contain the parts and assembly manual present a suffocation risk. Please do not drop the parts or bend them in

unintended wave as they may be damaged. in order to properly express the shape of the sculpts, it was unavoidable for some parts to have sharp edges. Please be careful



Plan & Design : Zoukei-Mura, Inc.

http://www.zoukeimura.co.ip Distributor : VOLKS, Inc. http://www.volks.co.jp/en/index.asp: 60 Goshonouchi Nakamachi Shichi-jo Shimogyo-ku, Kyoto Japan 600-8862







Important Points for Assembly

Please carefully read the assembly manual prior to opening and make sure that everything is included.

To use this item, tools such as nippers, craft knife, files, sanding papers, instant glue, etc. are required, so please prepare them.

Please prepare the parts first. You can remove seam lines and gate marks with tools such as nippers, a craft knife and files. Urethane resin is softer than the plastic material used for the kit. So be careful to avoid carving too much. Air bubbles can be filled with putty (epoxy, plastic, etc.) or similar, then finish with sanding paper. In the case that mold details are lost, you can recover them with tools such as spatulas.

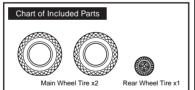
For assembly, adjust the direction of each part while checking the balance and pose of your entire kit.

Instant glue should be used for these parts. Please note that they cannot be glued with plastic model kit cement

Base preparation is required before painting. Please thoroughly finish the base with a coat of surfacer spray (otherwise, the paint will chip off as time passes.)

With regard to paint, after taking personal safety and the global environment into consideration, we recommend using "Vallejo Colors," acrylic hobby paints for the new century, Please check references regarding the US AAF at that point and the assembly manual of the 1/32 "P-51D" Mustang, and finish your Mustang in your preferred color scheme.

When it comes time to use tools and paints, please carefully follow the individual instructions respective to each tool for your safety.

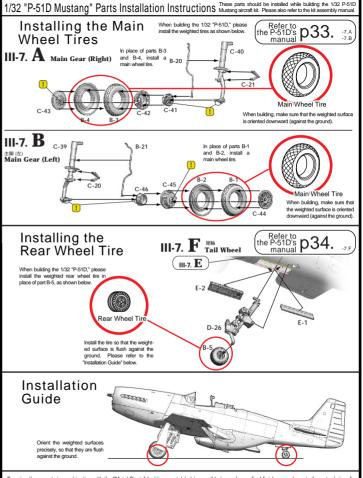


We take the utmost of care when overseeing manufacturing, but if your kit is among the very small percentage that contains a defective part. please contact customer service within two weeks of your purchase with your full name and order number.

Purchasers from VOLKS Japan International Web Site:

Please contact imos@volks.co.jp. Purchasers from VOLKS USA:

Please contact service@volksusa.com



By using these parts in combination with the "Metal Struts" (sold separately), it is possible to produce a final finish even closer to the actual aircraft.