

- This item is meant for hobbyists 15 years of age or older. Please do not give this item to children under 15.
- This item is intended for use with the Zoukei-mura 1/32 "He 219 A-0 Uhu."
- The polyethylene bags that contain the parts and assembly manual present a suffocation risk. Please do not drop the parts or bend them in unintended ways, as they may be damaged.
- In order to properly express the shape of the sculpts, it was unavoidable for some parts to have sharp edges Please be careful.

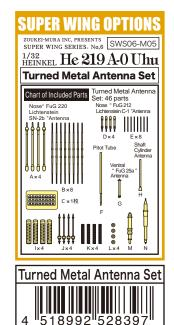




http://www.zoukeimura.co.jp/ http://www.master-model.pl/

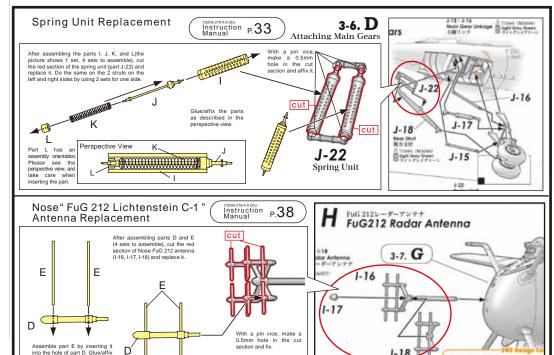
- ■Plan & Design : Zoukei-Mura, Inc.
 ■Manufacturer : MASTE-MODEL
 ■Distributor : VOLKS, Inc.
 http://www.volks.co.jp/en/index.aspx
- 60 Goshonouchi Nakamachi Shichi-jo, Shimogyo-ku, Kyoto Japan 600-8862





\$3,000 (Including Tax\$3,150)

1-22



Notices Before Assembly

Before opening the bag, please carefully read this instruction manual and verify that all the parts are included. Please also refer to the 1/32 "He 219 A-0 Uhu " instruction manual to use these parts

To build this kit, basic tools are required (as mentioned page 6 of the He 219 instruction manual). Please make sure these tools are at hand before building the kit.

This kit allows the replacement of each nose antenna, pitot tube, and shaft cylinder part of the 1/32 " He 219 A-0 Uhu, "and also reproduces the beautifully shaped and intrepid silhouette of the plane. As method of replacement of each part is different, please refer to the proper instruction manual before assembling the 1/32 " He 219 A-0 Uhu."

To affix the parts of the kit, please use an instant glue. Please do not use glue dedicated to plastic models. Before painting, make a primer coat using a metal primer. (Without primer coat, paint may peel.)

The recommended brand for painting your kit is the latest line of paint from Vallejo Color, due to its non-toxicity and environmental friendliness. While referring to resources on historical Luftwaffe aircrafts, you may paint the model with the coloring of your choice.

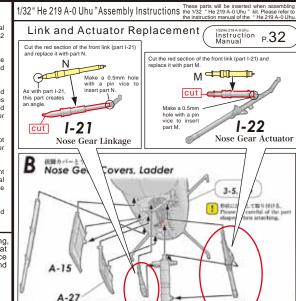
Please carefully use the tools and the solvents used for assembly and painting by referring to their instruction manuals.

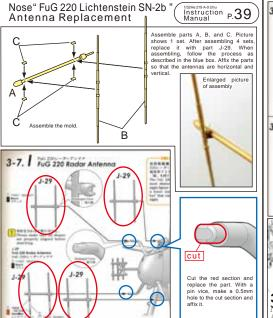
We take the utmost of care when overseeing manufacturing, but if your kit is among the very small percentage that contains a defective part, please contact customer service within two weeks of your purchase with your full name and

Purchasers from VOLKS Japan International Web Site:

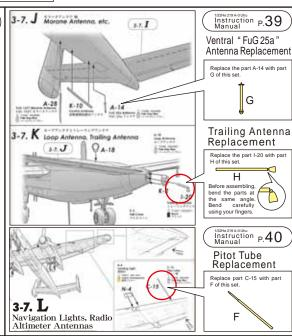
Please contact imos@volks.co.jp. Purchasers from VOLKS USA:

Please contact service@volksusa.com.





once part E is inserted to its



PaG 212レーダーアンテナは、最大問